

# Overview of the Supported Employment Demonstration

# (SED)

Conducted by Westat under contract to the Social Security Administration

# Supported Employment Demonstration (SED)

- Funded by the U.S. Social Security Administration
- 6-year study
- Purpose: To look at how employment services, provided along with integrated behavioral health and social services, can help people with mental health impairments get a good job



# **Target Population**

Social Security disability applicants:

- Age 18 to 49
- Lives in a study site catchment area
- Does not live in a residential/custodial facility
- Alleges or has a documented mental illness
- Denied *at the initial level* of the application process in past 30-60 days (no technical denials)
- Expresses a desire to work

# **Intervention Package**

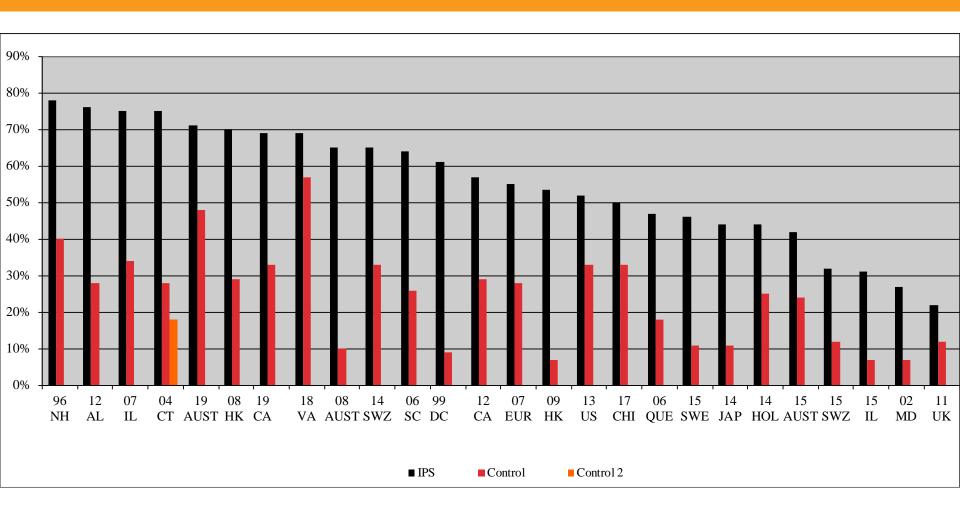
#### Services

- Individual Placement and Support (IPS) employment services
- Behavioral health services (as needed)
- Medication management services (as needed)

#### **Other Supports**

- Funding for Individual Work-Related Expenses
- Care Manager services and funding to remove barriers to working
- Funding for treatment-approved behavioral health services

#### **Competitive Employment Rates in 26 Randomized Controlled Trials of IPS**

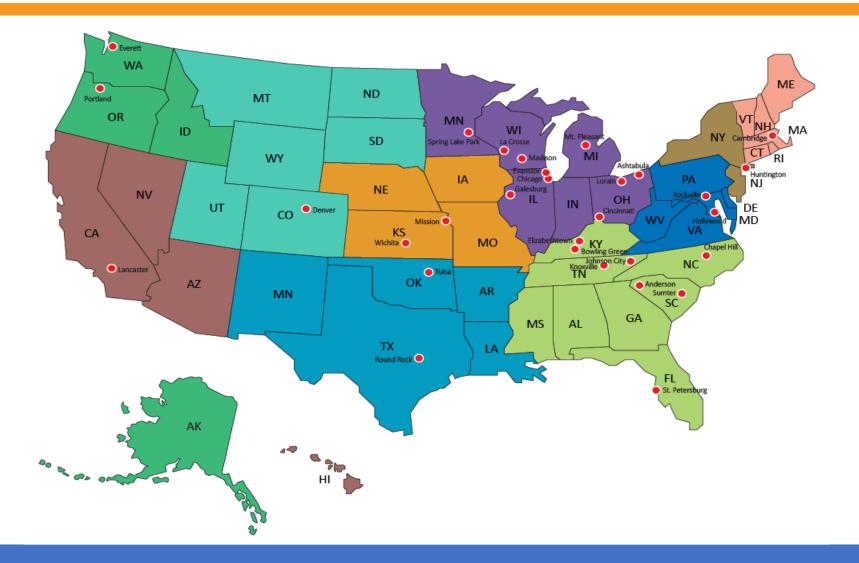


## Scope of the SED

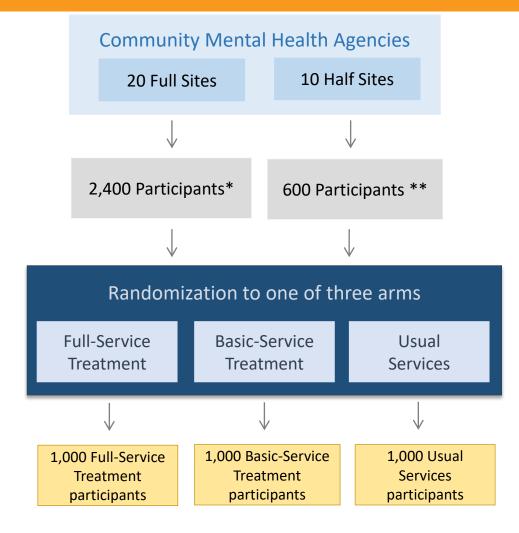
- 30 community mental health agencies (CMHAs)
- 3,000 participants
- Study randomly assigns enrollees to 1 of 3 study conditions
- Individuals consent to participate for 36 months
- Individuals complete telephone interviews every 3 months



#### **Demonstration Site Locations**



### **Randomized Controlled Trial Design**



### **Study Design Overview**

Usual Services (Control) Arm

Access to Health Care and Community Resource Manual

#### **Study Design Overview**

Basic-Service Treatment Arm

IPS Supported Employment Integrated with Behavioral Health Care Assistance with Behavioral Health and Employment-Related Expenses Care Manager to provide and coordinate behavioral health care and other practical needs

Access to Health Care and Community Resource Manual

#### **Study Design Overview**

Full-Service Treatment Arm

Nurse Care Coordinator Medication Management Support

IPS Supported Employment Integrated with Behavioral Health Care Assistance with Behavioral Health and Employment-Related Expenses Care Manager to provide and coordinate behavioral health care and other practical needs

Access to Health Care and Community Resource Manual

#### **Primary Outcome of Interest**

Any employment

# **Secondary Outcomes**

#### Employment characteristics

- Earnings, months earning above SGA, months employed, job tenure, time to first job, employment in a competitive job
- Clinical recovery
  - Mental health, physical health, hospital stays, emergency room visits
- SSA benefits
  - Number of days to first appeal, appeals, benefit awards, total benefits received
- Public benefits
  - SNAP, TANF, Medicaid
- Other
  - Satisfaction with life, encounters with justice system

# **Study Timeline**



#### **Study Contacts**

- Co-Principal Investigator, Evaluation Lead William Frey, Ph.D. (301) 610-5198 williamfrey@westat.com
- Co-Principal Investigator, Implementation Lead Robert Drake, Ph.D. (603) 678-4528 robertdrake@westat.com
  Operations Director Jarnee Riley, M.S.
  - (240) 453-2724
  - jarneeriley@westat.com